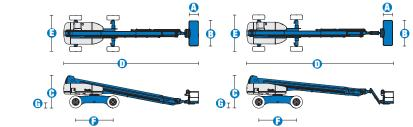


Specifications



MODELS	S™-120		S™-125		
MEASUREMENTS	US	Metric	US	Metric	
Working height maximum*	126 ft	38.58 m	131 ft 2 in	40.15 m	
Platform height maximum	120 ft	36.58 m	125 ft 2 in	38.15 m	
Horizontal reach maximum	75 ft	22.86 m	81 ft	24.68 m	
Below ground reach	6 ft 6 in	1.98 m	10 ft 9 in	3.27 m	
A Platform length - 8 ft model	3 ft	.91 m	3 ft	.91 m	
Platform length - 6 ft model	2 ft 6 in	.76 m	2 ft 6 in	.76 m	
B Platform width - 8 ft model	8 ft	2.44 m	8 ft	2.44 m	
Platform width - 6 ft model	6 ft	1.83 m	6 ft	1.83 m	
G Height - stowed	10 ft 1 in	3.07 m	10 ft 1 in	3.07 m	
Length - stowed	42 ft 8 in	13 m	46 ft 9 in	14.25 m	
Length - transport (jib tucked under)			39 ft 11 in	12.20 m	
Width - axles retracted	8 ft 2 in	2.49 m	8 ft 2 in	2.49 m	
Width - axles extended	11 ft	3.35 m	11 ft	3.35 m	
Wheelbase	12 ft	3.66 m	12 ft	3.66 m	
G Ground clearance - center	1 ft 5.5 in	.44 m	1 ft 5.5 in	.44 m	
PRODUCTIVITY					
Lift capacity	750 lbs	340 kg	500 lbs	227 kg	
Platform rotation	160°		160°		
Turntable rotation	360° continuous		360° continuous		
Turntable tailswing - axle retracted	5 ft 6 in	1.68 m	5 ft 6 in	1.68 m	
Turntable tailswing - axle extended	4 ft	1.22 m	4 ft	1.22 m	
Drive speed - stowed	3.0 mph	4.8 km/h	3.0 mph	4.8 km/h	
Drive speed - raised/extended	0.68 mph	1.1 km/h	0.68 mph	1.1 km/h	
Gradeability - stowed**	40%		40%		
Turning radius - axle retracted: inside	27 ft 2 in	8.28 m	27 ft 2 in	8.28 m	
outside	43 ft 1 in	13.13 m	43 ft 1 in	13.13 m	
Turning radius - axle extended: inside	18 ft	5.49 m	18 ft	5.49 m	
outside	39 ft 7 in	12.06 m	39 ft 7 in	12.06 m	
Controls	12 V DC proportional		12 V DC proportional		
Tires - RT lug	445/65 D22.5		445/65 D22.5		
POWER					
Power source	Deutz BF4L 2011 4 cylinder diesel 78 hp (58.1 kW)				
	Perkins 1104C-44 4 cylinder diesel 83 hp (62 kW)				
	Cummins B4.5 C80 4 cylinder dies			esel 80 hp (60 kW)	
Auxiliary power unit	12 V DC		12 V DC		
Hydraulic tank capacity	55 gal	208 L	55 gal	208 L	
Fuel tank capacity	40 gal	151 L	40 gal	151 L	
WEIGHT***					

STANDARDS COMPLIANCE ANSI A92.5, CSA B354.4, CE Compliance, AS 1418.10, PB-10-611-03

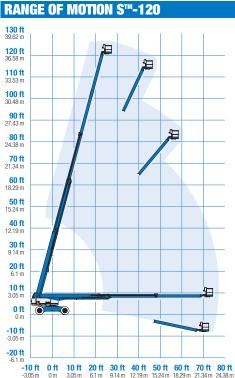
20,112 kg

44,640 lbs

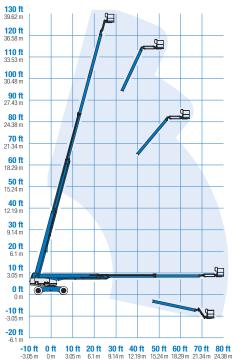
20,248 kg

* The metric equivalent of working height adds 2 m to platform height. U.S. adds 6 ft to platform height.
** Gradeability applies to driving on slopes. See operator's manual for details regarding slope ratings.
*** Weight will vary depending on options and/or country standards.

44,340 lbs



RANGE OF MOTION S[™]-125



4WD



Features

EASILY CONFIGURED TO MEET YOUR NEEDS

PLATFORM OPTIONS

- Steel 8 ft (2.44 m) (standard)
- Steel 6 ft (1.83 m)
- Steel 6 or 8 ft (1.83 or 2.44 m) tri-entry

JIB OPTIONS

- Non-jib
- 5 ft (1.52 m) jib boom

POWER OPTIONS

- Deutz diesel 78 hp (58.1 kW)
- Perkins diesel 83 hp (62 kW)
- Cummins diesel 80 hp (60 kW)

DRIVE/STEER OPTIONS

- 4WD (standard)
- 4WS (standard)

AXLE

• Extendable axles (standard)

TIRE

• Rough terrain foam-filled (standard)

STANDARD FEATURES

MEASUREMENTS

S™-120

- 126 ft (38.58 m) working height
- 75 ft (22.90 m) horizontal reach
- 750 lb (340 kg) lift capacity

S™-125

- 131 ft 2 in (40.15 m) working height
- 81 ft 1 in (24.70 m) horizontal reach
- 500 lb (227 kg) lift capacity

PRODUCTIVITY

- Self-leveling platform
- Hydraulic platform rotation
- Fully proportional Hall effect joystick controls
- Hydraulic oil cooler
- Drive enable
- AC power to platform
- Horn
- Hour meter
- Tilt alarm
- Alarm package
- 360° continuous turntable rotation
- Locking turntable covers
- Positive traction drive
- Two speed wheel motors

POWER

- All engines are emissions compliant
- 12 V DC auxiliary power
- Anti-restart engine protection
- Auto engine fault shutdown
- Deutz intake air heater



OPTIONS & ACCESSORIES

PRODUCTIVITY

- Platform swing gate
- Half mesh platform inserts with swing gate
- Platform top auxiliary rail
- Arc Pro 275[™] Heavy-Duty Welder package
- Weld leads to platform
- Air line to platform
- Arctic hydraulic oil
- Arctic hoses (boom hoses only)
- Basic hostile environment kit
- Deluxe hostile environment kit
- Deluxe aircraft protection package
- Thumb rocker steer
- Tool tray
- Fluorescent tube caddy
- Pipe cradle (pair)
- Panel cradle package*
- Platform work lights
- Front driving lights
- Lockable platform control box covers
- * Available on select models

POWER

- AC Generator Packages (3000 or 3500 watts)
- Cold Start Packages

Distributed By:

- DS UL588 fire protection rating
- Diesel scrubber/spark arrestor
- Diesel spark arrestor muffler (not available on Cummins)

Genie United States

18340 NE 76th Street P.O. Box 97030 Redmond, Washington 98073-9730

Telephone **(425) 881-1800** Toll Free in USA/Canada **800-536-1800** Fax (425) 883-3475

Genie Europe

The Maltings Wharf Road Grantham NG31 6BH U.K.

Telephone **+44 (0)1476 584333** Fax +44 (0)1476 584334

Email: infoeurope@genieind.com

For further information, please contact your local distributor or the Genie Industries sales office listed. Product specifications are subject to change without notice or obligation. The photographs and drawings in this brochure are for illustrative purposes only. Refer to the appropriate Operator's Manual for instructions on the proper use of this equipment. Failure to follow the appropriate Operator's Manual when using our equipment or to otherwise act irresponsibly may result in serious injury or death. Prices and specifications subject to change without notice. The only warranty applicable is the standard written warranty applicable to the particular product and sale. Genie makes no other warranty, expressed or implied. Products and services listed may be trademarks, service marks or trade-names of TEREX Corporation and/or its subsidiaries in the USA and other countries and all rights are reserved. Copyright © 2006 Genie Industries, Inc. "Genie" is a Registered Trademark of Genie Industries, Inc. in the USA and many other countries. Genie is a TEREX Company.